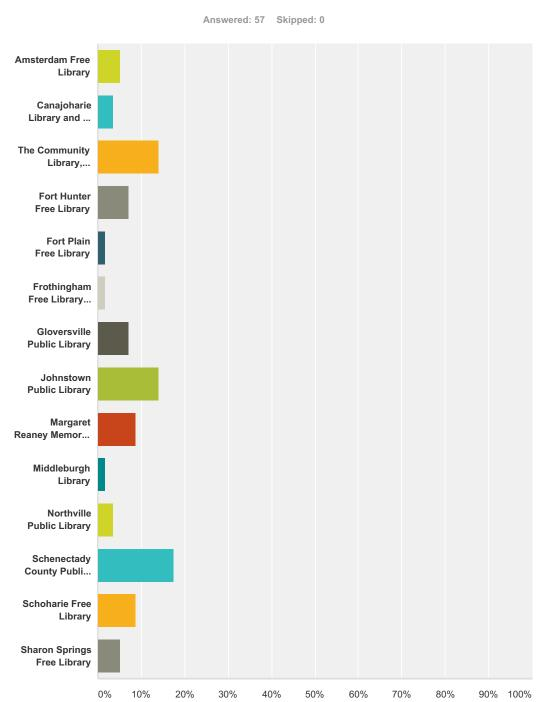


## Q1 Please indicate your current position at your respective library:

Answer Choices	Responses	
Trustee	59.65%	34
Executive Director	15.79%	9
Staff Member	19.30%	11
Other (please specify)	5.26%	3
Total		57



### Q2 Which member library are you associated with?

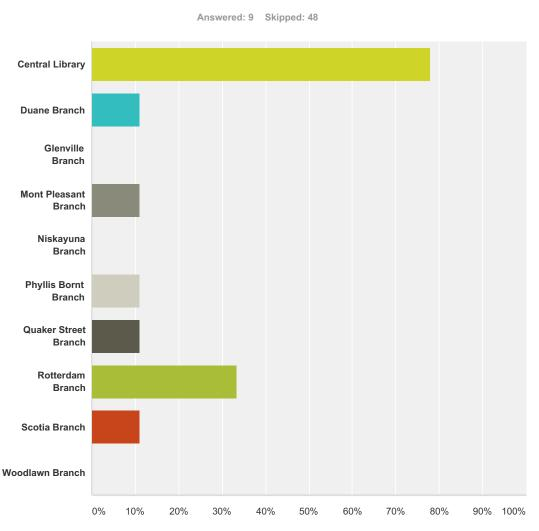
Answer Choices	Responses
Amsterdam Free Library	<b>5.26%</b> 3
Canajoharie Library and Art Gallery	<b>3.51%</b> 2
The Community Library, Cobleskill	<b>14.04%</b> 8
Fort Hunter Free Library	<b>7.02%</b> 4

### MVLS Survey

#### SurveyMonkey

Fort Plain Free Library	1.75%	1
Frothingham Free Library, Fonda	1.75%	1
Gloversville Public Library	7.02%	4
Johnstown Public Library	14.04%	8
Margaret Reaney Memorial Library, St. Johnsville	8.77%	5
Middleburgh Library	1.75%	1
Northville Public Library	3.51%	2
Schenectady County Public Library	17.54%	10
Schoharie Free Library	8.77%	5
Sharon Springs Free Library	5.26%	3
Total		57

### Q3 If you chose the Schenectady County Public Library, please indicate whether there are branches you are more closely associated with:

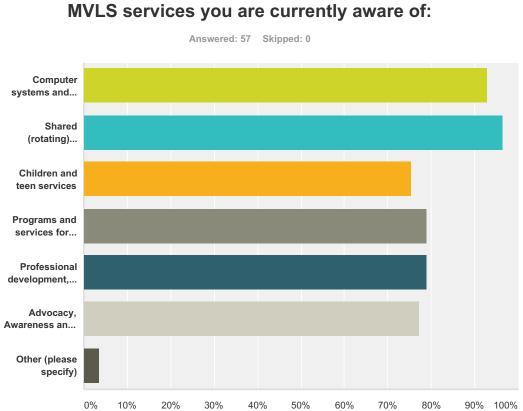


Answer Choices	Responses
Central Library	77.78%
Duane Branch	11.11%
Glenville Branch	0.00%
Mont Pleasant Branch	11.11%
Niskayuna Branch	0.00%
Phyllis Bornt Branch	11.11%
Quaker Street Branch	11.11%
Rotterdam Branch	33.33%
Scotia Branch	11.11%

### MVLS Survey

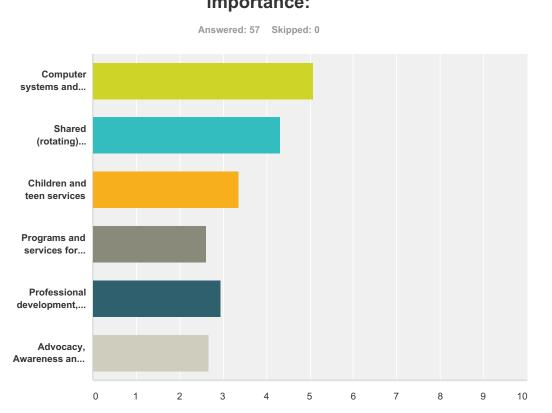
#### SurveyMonkey

Woodlawn Branch	0.00%	0
Total Respondents: 9		



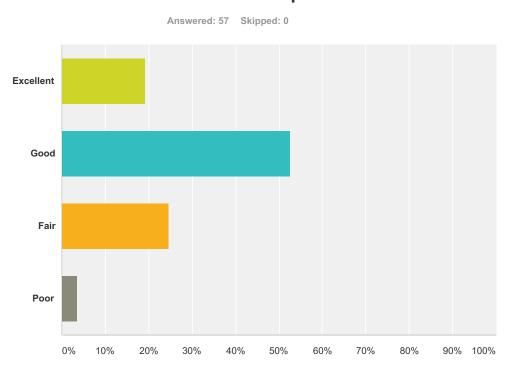
swer Choices	Responses	
Computer systems and technology services (JA, Polaris, training, cataloging, etc.)	92.98%	5
Shared (rotating) collections and e-resources	96.49%	5
Children and teen services	75.44%	4
Programs and services for adults	78.95%	4
Professional development, consultant, and administrative services	78.95%	2
Advocacy, Awareness and Community Engagement	77.19%	4
Other (please specify)	3.51%	
al Respondents: 57		

### Q4 Please indicate which of the following MVLS services you are currently aware of:



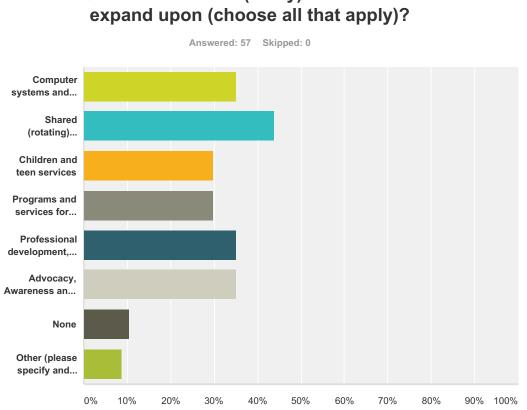
Q5 Please rank MVLS ser	vices by order of
importanc	Δ.

	1	2	3	4	5	6	Total	Score
Computer systems and technology services (JA, Polaris, training,	57.89%	19.30%	8.77%	5.26%	3.51%	5.26%		
cataloging, etc.)	33	11	5	3	2	3	57	5.07
Shared (rotating) collections and e-resources	22.81%	36.84%	12.28%	12.28%	10.53%	5.26%		
	13	21	7	7	6	3	57	4.33
Children and teen services	5.26%	17.54%	24.56%	22.81%	21.05%	8.77%		
	3	10	14	13	12	5	57	3.37
Programs and services for adults	5.26%	7.02%	7.02%	26.32%	33.33%	21.05%		
	3	4	4	15	19	12	57	2.61
Professional development, consultant, and administrative services	3.51%	14.04%	22.81%	19.30%	14.04%	26.32%		
	2	8	13	11	8	15	57	2.95
Advocacy, Awareness and Community Engagement	5.26%	5.26%	24.56%	14.04%	17.54%	33.33%		
	3	3	14	8	10	19	57	2.67



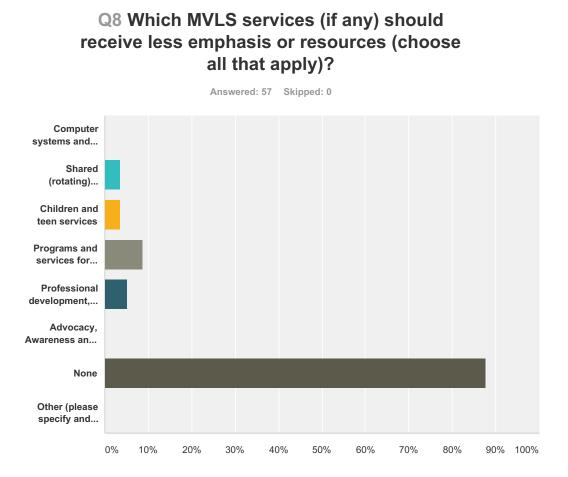
## Q6 How would you rate your knowledge of all of the services MVLS provides?

Answer Choices	Res	sponses
Excellent	19.3	<b>30%</b> 11
Good	52.6	<b>63%</b> 30
Fair	24.5	<b>56%</b> 14
Poor	3.51	1% 2
Total		57



35.09% 43.86% 29.82%	2
	2
29.82%	
	1
29.82%	
35.09%	:
35.09%	
10.53%	
8.77%	
	10.53%

## Q7 Which services (if any) should MVLS



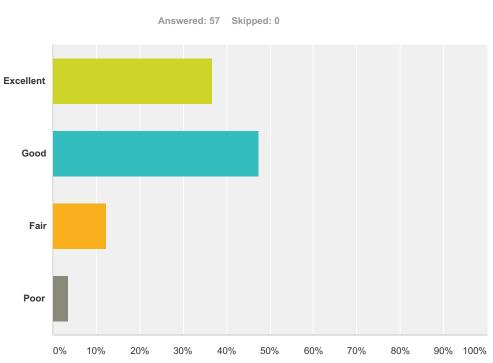
Answer Choices		
Computer systems and technology services (JA, Polaris, training, cataloging, etc.)	0.00%	0
Shared (rotating) collections and e-resources	3.51%	2
Children and teen services	3.51%	2
Programs and services for adults	8.77%	5
Professional development, consultant, and administrative services	5.26%	3
Advocacy, Awareness and Community Engagement	0.00%	0
None	87.72%	50
Other (please specify and provide other reasons and comments in Question 15)	0.00%	0
Total Respondents: 57		

### Q9 Please list up to three ways MVLS has positively impacted your member library in the past year:

Answered: 57 Skipped: 0

# Q10 Please list up to three ways MVLS has disappointed your member library in the past year:

Answered: 57 Skipped: 0



### Q11 How would you rate your communication and interaction with MVLS?

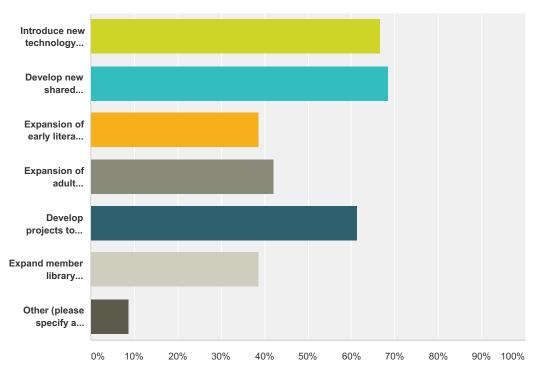
Answer Choices	Responses	
Excellent	36.84%	21
Good	47.37%	27
Fair	12.28%	7
Poor	3.51%	2
Total		57

# Q12 If you answered "fair" or "poor" to the previous question, please tell us why in the field below:

Answered: 10 Skipped: 47

#### Q13 Which of the following potential service upgrades would you like MVLS to implement or expand upon (please check all that apply)?

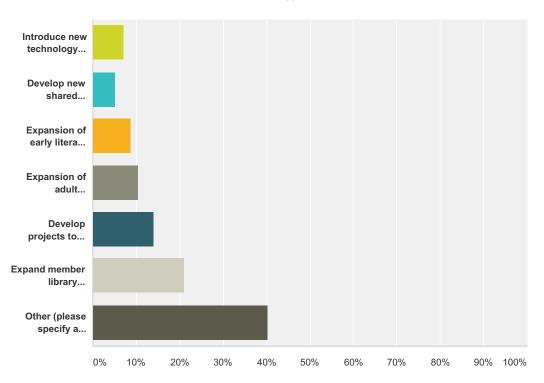




wer Choices		Responses	
Introduce new technology (tech bar, circulating hot spots, etc.)	66.67%	38	
Develop new shared e-resources	68.42%	39	
Expansion of early literacy resources	38.60%	22	
Expansion of adult programming opportunities	42.11%	24	
Develop projects to improve the public perception of library services within MVLS	61.40%	35	
Expand member library assistance with administrative issues (policy development, etc.)	38.60%	22	
Other (please specify a particular service improvement)	8.77%	5	
Total Respondents: 57			

### Q14 Which of the following potential service upgrades would you NOT like MVLS to implement or expand upon (please check all that apply)?

Answered: 57 Skipped: 0



Answer Choices	Responses	
Introduce new technology (tech bar, circulating hot spots, etc.)	7.02%	4
Develop new shared e-resources	5.26%	3
Expansion of early literacy resources	8.77%	5
Expansion of adult programming opportunities	10.53%	6
Develop projects to improve the public perception of library services within MVLS	14.04%	8
Expand member library assistance with administrative issues (policy development, etc.)	21.05%	12
Other (please specify a particular service improvement)	40.35%	23
Total Respondents: 57		

# Q15 Please provide any other comments you'd like to share with MVLS in the box below:

Answered: 17 Skipped: 40